

## CAKE SMASHES

STUDIO 120 PHOTOGRAPHY

## CONGRATULATIONS!

YOUR LITTLE ONE IS TURNING ONE!

THANK YOU SO VERY MUCH FOR CHOSING STUDIO 120 PHOTOGRAPHY TO CAPTURE SUCH A FUN MILESTONEIN YOUR LIVES!

OUR GOAL IS TO ALWAYS PROVIDE
YOU WITH A WONDERFUL EXPERIENCE. THIS INCLUDES A FUN
SESSION, HIGH QUALITY IMAGES, BEAUTIFUL PRODUCTS AND TOP
NOTCH CUSTOMER SERVICE. AND BEST OF ALL WE DO THIS AT
AN AFFORDABLE PRICE!

OUR CLIENTS MEAN THE WORLD TO US AND THROUGHOUT THE YEARS WE HAVE CRAFTED PHOTOGRAPHY SESSIONS LIKE NO OTHER ENSURING WE DELIVER UNFORGETTABLE MEMORIES THAT YOU, YOUR FAMILY AND YOUR FRIENDS CAN TREASURE FOREVER. PHOTOGRAPHY IS MORE THAN OUR PASSION AND WE STRIVE TO DELIVER A TOTALLY AWESOME EXPERIENCE TO YOU ... ONE THAT YOU WILL BE HAPPY TO RECOMMEND TO YOUR FRIENDS.

PLEASE READ THROUGH THIS GUIDE TO LEARN WHAT TO EXPECT FROM YOUR SESSION AND HOW TO PREPARE!

BE SURE TO CONTACT US WITH ANY

QUESTIONS YOU MAY HAVE!.









SESSIONS ARE GENERALLY ABOUT AN HOUR IN LENGTH....MOST LITTLE ONES DON'T HAVE ENDURANCE FOR MUCH MORE THAN THAT!

KIDS ARE NATURALLY SHY AND YET CURIOUS IN A NEW SITUATION/ENVIRONMENT,
SO I LIKE TO EASE THEM INTO THE SESSION AND
MAKE SURE THEY ARE COMFORTABLE.

WE WILL BE SHOOTING ON TWO DIFFERENT SET UPS, A CLEAN CLASSIC SET AND THE THEMED CAKE SMASH SET WITH AN OUTFIT CHANGE BETWEEN THE TWO!

WE WON'T SPEND TOO MUCH TIME ON THE FIRST SET UP, OUR GOAL BEING TO WARM YOUR LITTLE ONE UP TO ME AND THE CAMERA....
USUALLY NO MORE THAN 10-15 MIN.



NEXT WE'LL CHANGE OUTFITS AND HEAD TO THE CAKE SMASH SET....WE'LL TAKE A FEW MINUTES TO CAPTURE A FEW IMAGES HERE TOO BEFORE WE BRING OUT THE CAKE BECAUSE ONCE WE DO, THERE IS NO GOING BACK!

NEXT WE WILL LET YOUR LITTLE ONE PLAY AND MAKE A MESS - THE SUPER FUN PART! THEY WILL USUALLY LET US KNOW WHEN THEY ARE DONE BY WONDERING AWAY FROM THE CAKE, WE WILL PUT THEM BACK A FEW TIMES MORE BUT ONCE THEY START TO FUSS WHEN WE SET THEM DOWN, WE WILL USUALLY CALL IT GOOD! WE ALL KNOW ONE YEAR OLDS CAN'T BE FORCED TO DO SOMETHING THEY JUST AREN'T UP FOR! USUALLY 20 MIN IS MORE THAN ENOUGH!







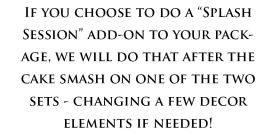


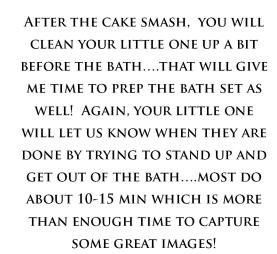


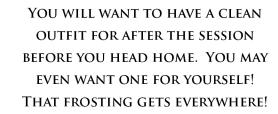


















## HOW TO PREPARE FOR THE SESSION







Every little one is different and there is no guarantee they will love the cake no matter how much we may want them too.



Some little ones really struggle with the texture of the cake and once we introduce the cake and they get their hands dirty, it's all over...they won't want anything

One thing I suggest is allowing your little one to play with/eat some frosting or whip cream before for the session - a few times if possible. It will help them get used to the sensation as well as give us a heads up as to how they may respond during the session!









The day of the session, you will want to make sure your little one is rested and fed before the session. We want to schedule the session for after a nap and when they tend to be their "happiest". You will want to feed them before the session as well-but something light, we don't want them on an empty stomach because that will usually just make them crabby but we don't want to eat anything!